ELECTRIC SCISSOR LIFTS 0608 (2132) / 0808 (2732)

Compliant with CE/EAC standards

PRODUCT HIGHLIGHTS

Efficient and Environmentally Friendly

- Small turning radius, flexible operation in narrow spaces
- Standard forklift slot for efficient equipment transportation
- Folding guardrails for easy transport

Reduced Maintenance Costs

- Double-door design for easy maintenance
- Troubleshooting for quick fault diagnosis
- High quality parts and components

More Reliable Performance

- Battery voltage early warning to ensure battery life
- Bumper rail protection
- The pothole protection reporting and horizontal protection system guarantee safety of operation



Standard Features				
2WD×2WS	Maintenance-free battery	Fault diagnosis system		
Non-marking tires	Proportional control	Emergency lowering system		
Emergency stop	Electrophoretic painting	Tilt protection system		
Flashing beacon	Forklift pockets and lifting points	Overload sensing system		
Foldable guardrail	Automatic pothole protection	Manual storage box		
Drivable at full height	Bumper rails	Auto braking system		
Horn & buzzer				
Options & Accessories				
RCBO	AC power to platform	Platform work light		
Footswitch	Overhead anti-collision device	Telematics-ready connector		
Lithium battery				

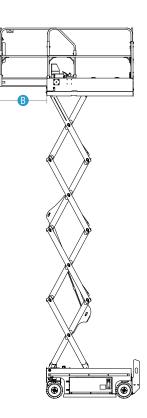
SINOBOOM

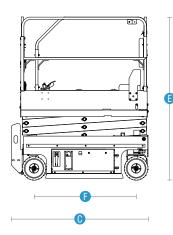
PARTNERS IN ACCESS[™]


SINOBOOM.COM | SALES@SINOBOOM.COM NO.128 EAST JINZHOU AV., NINGXIANG HI-TECH INDUSTRY PARK, CHANGSHA, HUNAN, CHINA, 410600

ELECTRIC SCISSOR LIFTS 0608 (2132) / 0808 (2732) Compliant With CE/EAC standards

Model	0608 (2132)	0808 (2732)		
Dimensions				
Max Working Height (Indoor/Outdoor)	8.3 m (27'3")	10.1 m (33'2")		
A Max Platform Height (Indoor/Outdoor)	6.3 m (20'8")	8.1 m (26'7")		
B Platform Extension	0.9 m (3')	0.9 m (3')		
C Length-Stowed	2.39 m (7'10.1")	2.39 m (7'10.1")		
D Width-Stowed	0.81 m (2'8")	0.81 m (2'8")		
E Height-Stowed (Rails Folded)	1.83 m (6')	1.96 m (6'5")		
E Height-Stowed (Rail Unfolded)	2.22 m (7'3.4")	2.35 m (7'8.5")		
FWheelbase	1.85 m (6'0.8")	1.85 m (6'0.8")		
Ground Clearance (Pothole Guard Stowed)	0.073 m (3")	0.073 m (3")		
Ground Clearance (Pothole Guard Deployed)	0.024 m (0.95")	0.024 m (0.95")		
Platform Dimensions (L \times W \times H)	2.25 m×0.81 m×1.1 m (7'4.6"×2'7.9"×3'7")	2.25 m×0.81 m×1.1 m (7'4.6"×2'7.9"×3'7")		
Performance				
Platform Capacity	380 kg (838 lbs)	250 kg (551 lbs)		
Extension Platform Capacity	120 kg (265 lbs)	120 kg (265 lbs)		
Platform Allowable Occupants (Indoor/Outdoor)	2 persons/1 person	2 Persons(Indoor Only)		
Drive Speed (Stowed)	0~3.2 km/ h (0~2 mph)	0~3.2 km/ h (0~2 mph)		
Drive-Speed (Raised)	0~0.8 km/ h (0~0.5 mph)	0~0.8 km/ h (0~0.5 mph)		
Lift Time (Unloaded)	25 s~30 s	30 s~35 s		
Lower Time (Unloaded)	30 s~35 s	34 s~39 s		
Gradeability	25%	25%		
Max Allowable Inclination (Front-To-Back/Side-To-Side)	3°/1.5°	3°/1.5°		
Turning Radius (Inside/Outside)	0 m/2.1 m (0/6'10.7")	0 m/2.1 m (0/6'10.7")		
Tire Size/Type	380×125 mm (15×5")/solid	380×125 mm (15×5'')/solid		
Power				
Drive×Steer	2 WD×2 WS	2 WD×2 WS		
Power Source (V/kW)	24 V DC /3.3 kW	24V DC /3.3 kW		
Hydraulic Tank Capacity	14L (3.1gal (UK) /3.7gal(US))	14L (3.1gal (UK) /3.7gal(US))		
Batteries	24 V,220Ah (Lead Acid Battery) 25.6 V,156 Ah (Lithium Battery)	24 V,220Ah (Lead Acid Battery) 25.6 V,156 Ah (Lithium Battery)		
Charger (Input/Output)	100~240 V AC/30A	100~240 V AC/30 A		
Weight				
Weight (Indoor/Outdoor)	1,770 kg (3,903 lbs)	1,970 kg (4,344 lbs)(Indoor Only		
Standards Compliance CE/EAC				







We reserve the right to make specification. The above represents the current specifications at time of publications. 07. 2023